## **EXTENDER MODULE**

(with receiving resistor switch)

**MODEL** 

M8BW

## **BEFORE USE ....**

Thank you for choosing us. Before use, please check contents of the package you received as outlined below. If you have any problems or questions with the product, please contact our sales office or representatives.

#### **■ PACKAGE INCLUDES:**

Extender module.....(1)

#### ■ MODEL NO.

Confirm Model No. marking on the product to be exactly what you ordered.

#### **■ INSTRUCTION MANUAL**

This manual describes necessary points of caution when you use this product, including installation, connection and basic maintenance procedures.

## **POINTS OF CAUTION**

#### **■ GENERAL PRECAUTIONS**

• Before you remove the unit or mount it, turn off the input signal for safety.

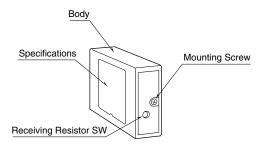
#### **■** ENVIRONMENT

- Indoor use.
- When heavy dust or metal particles are present in the air, install the unit inside proper housing with sufficient ventilation.
- Do not install the unit where it is subjected to continuous vibration. Do not subject the unit to physical impact.
- Environmental temperature must be within 0 to 55°C (32 to 131°F) with relative humidity within 30 to 95% RH in order to ensure adequate life span and operation.
- Be sure that the ventilation slits are not covered with cables, etc.

#### **■ WIRING**

- Do not install cables close to noise sources (relay drive cable, high frequency line, etc.).
- Do not bind these cables together with those in which noises are present. Do not install them in the same duct.

# **COMPONENT IDENTIFICATION**



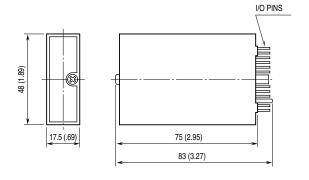
## INSTALLATION

Use Installation Base (model: M8BSx).

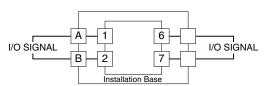
### TERMINAL CONNECTIONS

Connect the unit as in the diagram below.

#### **■ EXTERNAL DIMENSIONS** unit: mm (inch)



### **■ CONNECTION DIAGRAM**



### **CHECKING**

- 1) Terminal wiring: Check that all cables are correctly connected according to the connection diagram.
- 2) Receiving resistor SW: Check that 250  $\Omega$  resistor is activated for current input.

## **LIGHTNING SURGE PROTECTION**

We offer a series of lightning surge protector for protection against induced lightning surges. Please contact us to choose appropriate models.