Dual Channel Input/Output Isolators 15-RACK

CT CONVERTER

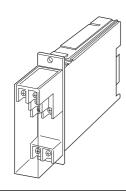
(RMS sensing)

Functions & Features

- Converting an alternating current from a current
- transformer into a standard process signal
- Minimum ripple
- 2 channels available; accomplishing economical and space-saving multi-input processing

Typical Applications

- Centralized monitoring and control of motors, pumps or heaters by DCS
- Monitoring power line and power supply current



MODEL: 15CE-[1]6-R[2]

ORDERING INFORMATION

- Code number: 15CE-[1]6-R[2] Specify a code from below for each of [1] and [2].
- (e.g. 15CE-16-R/Q)
- Specify the specification for option code /Q (e.g. /C01)

[1] INPUT

Current 1: 0 - 1 A AC 5: 0 - 5 A AC

OUTPUT

Voltage **6**: 1 – 5 V DC (Load resistance 5000 Ω min.)

POWER INPUT

DC Power R: 24 V DC (Operational voltage range 24 V ±10 %, ripple 10 %p-p max.)

[2] OPTIONS

blank: none

/Q: With options (specify the specification)

SPECIFICATIONS OF OPTION: Q

COATING (For the detail, refer to our web site.) /C01: Silicone coating /C02: Polyurethane coating /C03: Rubber coating

RELATED PRODUCTS

• Extender card (model:10EC) Necessary to adjust span.

GENERAL SPECIFICATIONS

Construction: Rack-mounted; terminal access via screw terminals at the front and via card-edge connector at the rear; terminal cover provided

Connection

Input: M3.5 screw terminals (torque 0.8 N·m) Output: Card-edge connector and M3.5 screw terminals (torque 0.8 N·m) Power input: Supplied from card-edge connector Screw terminal: Nickel-plated steel Housing material: Flame-resistant resin (black) Isolation: Input to output or power; ch.1 input to ch.2 input Input waveform: Up to 15 % of 3rd harmonic content Overrange output: 0 to 120 % Zero adjustment: -5 to +5 % (front) Span adjustment: 95 to 105 % (top)

INPUT SPECIFICATIONS

Frequency: 50 or 60 Hz Input burden: 0.5 VA max. Overload capacity: 500 % of rating for 5 sec., 120 % continuous Operational range: 0 – 120 % of rating

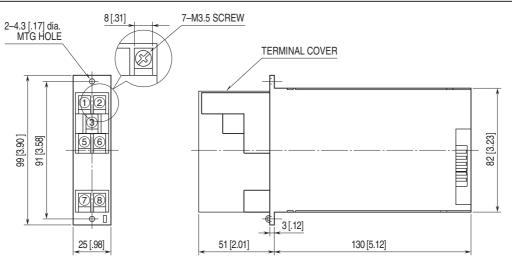
INSTALLATION

Power consumption: Approx. 10 mA Operating temperature: -5 to +55°C (23 to 131°F) Operating humidity: 30 to 90 %RH (non-condensing) Mounting: Standard Rack 15BX Weight: 180 g (0.40 lb)

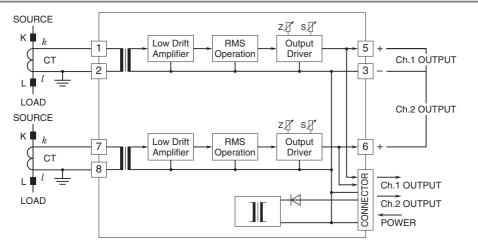
PERFORMANCE in percentage of span

Accuracy: $\pm 0.4 \%$ Temp. coefficient: $\pm 0.02 \%/^{\circ}C (\pm 0.01 \%/^{\circ}F)$ Response time: $\leq 0.5 \text{ sec.} (0 - 90 \%)$ Ripple: 0.5 %p-p max. (100/120 Hz) Line voltage effect: $\pm 0.1 \%$ over voltage range Insulation resistance: $\geq 100 \text{ M}\Omega$ with 500 V DC Dielectric strength: 2000 V AC @ 1 minute (input to output or power) 2000 V AC @1 minute (ch.1 to ch.2 input)

EXTERNAL DIMENSIONS & TERMINAL ASSIGNMENTS unit: mm [inch]



SCHEMATIC CIRCUITRY & CONNECTION DIAGRAM



Specifications are subject to change without notice.