MODEL: 26R1

Head-mounted Two-wire Signal Conditioners **26-UNIT**

RTD TRANSMITTER

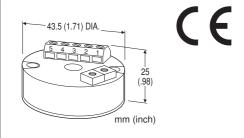
(non-isolated)

Functions & Features

- Accepts direct input from an RTD and provides
- a standard 4 20 mA DC signal
- · Linearization and burnout
- Wide operating temperature range suitable for harsh environments

Typical Applications

• Mounting in a sensor connection head minimizes noise effect and signal degradation



MODEL: 26R1-[1][2][3]

ORDERING INFORMATION

• Code number: 26R1-[1][2][3]

Specify a code from below for each of [1] through [3]. (e.g. 26R1-41)

• Temperature range (e.g. 0 - 100°C)

[1] INPUT RTD (2- or 3-wire)

1: JPt 100 (JIS'89)

3: Pt 100 (JIS'89)

4: Pt 100 (JIS'97, IEC)

Note: Consult us for 2-wire RTD

[2] TEMPERATURE UNIT

1: °C

2: °F

[3] OPTIONS

Burnout

blank: Upscale burnout /BL: Downscale burnout

GENERAL SPECIFICATIONS

Construction: Sensor head-mounting **Connection**: Euro type terminal

Applicable wire size: 0.14 - 1.5 mm², stripped length 6 mm

Housing material: Flame-resistant resin (black)

Zero adjustment: -1 to +5 % (front) Span adjustment: 95 to 105 % (front)

Linearization: Standard

INPUT SPECIFICATIONS

Maximum leadwire resistance: 20 Ω per wire (3-wire)

Sensing current: 1 mA Temperature range

°C: 0 - 50, 0 - 100, 0 - 150, 0 - 200, 0 - 300,

0 - 400, 0 - 500, 0 - 650

°F: 0 - 100, 0 - 200, 0 - 300, 0 - 400, 0 - 600,

0 - 800, 0 - 1000, 0 - 1200

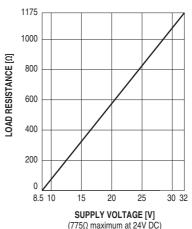
OUTPUT SPECIFICATIONS

Output: 4 - 20 mA DC

Load resistance vs. supply voltage:

Load Resistance (Ω) = (Supply Voltage (V) - 8.5 (V)) ÷ 0.02 (Δ)

(including leadwire resistance)



INSTALLATION

Supply voltage: 8.5 - 32 V DC

Operating temperature: -40 to +85°C (-40 to +185°F)
Operating humidity: 0 to 90 %RH (non-condensing)
Mounting: Head-mounting (DIN type B head)

Weight: 30 g (1.1 oz)

PERFORMANCE in percentage of span

Accuracy: $\pm 0.1 \%$ or $\pm 0.1 ^{\circ}$ C ($\pm 0.2 ^{\circ}$ F), whichever is greater.

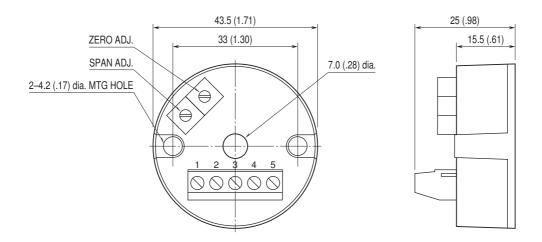
Temp. coefficient: ± 0.02 %/°C (± 0.01 %/°F) Response time: ≤ 0.5 sec. (0 - 90 %)

MODEL: 26R1

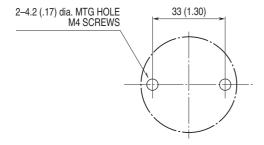
STANDARDS & APPROVALS

EU conformity: EMC Directive EMI EN 61000-6-4 EMS EN 61000-6-2 RoHS Directive

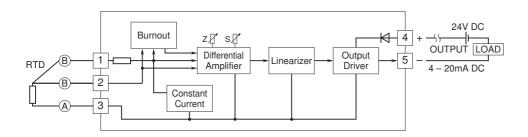
EXTERNAL DIMENSIONS & TERMINAL ASSIGNMENTS unit: mm [inch]



MOUNTING REQUIREMENTS unit: mm [inch]



SCHEMATIC CIRCUITRY & CONNECTION DIAGRAM



 Λ

Specifications are subject to change without notice.