Final Control Elements

VALVE POSITIONER

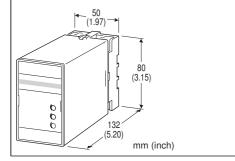
(for 24 V AC motor)

Functions & Features

- · Solid-state valve positioner
- Direct drive of 24 V AC motor
- Split control
- · Direct or reverse action
- Output circuit designed with no mechanical contact ensures long lasting reliability
- Feedback potentiometer 100 Ω 10 k Ω

Typical Applications

• Proportional position control for electric valves or dampers in air conditioning systems



MODEL: KMP-[1]-[2][3]

ORDERING INFORMATION

· Code number: KMP-[1]-[2][3]

Specify a code from below for each of [1] through [3]. (e.g. KMP-1-B/Q)

 Specify the specification for option code /Q (e.g. /C01/S01)

[1] I/O CHARACTERISTICS

Current

1: 4 - 20 mA DC (Input resistance 62.5 Ω)

2: 4 - 20 mA DC (Input resistance 62.5 Ω)

3: 4 - 12 mA DC (Input resistance 62.5 Ω)

4: 12 – 20 mA DC (Input resistance 62.5 Ω)

Voltage

V1: 0 - 10 V DC (Input resistance 10 k Ω min.)

See the graph on the General Specification section.

FEEDBACK RESISTANCE

Total resistance 100 Ω – 10 k Ω

OUTPUT

24 V AC switch

[2] POWER INPUT

AC Power

B: 100 V AC

C: 110 V AC

D: 115 V AC

F: 120 V AC

G: 200 V AC

H: 220 V AC

L 240 V AC

J: 240 V AC

[3] OPTIONS

blank: none

/Q: With options (specify the specification)

SPECIFICATIONS OF OPTION: Q (multiple selections)

COATING (For the detail, refer to our web site.)

/C01: Silicone coating /C02: Polyurethane coating /C03: Rubber coating

TERMINAL SCREW MATERIAL

/S01: Stainless steel

GENERAL SPECIFICATIONS

Construction: Plug-in

Connection: M3.5 screw terminals

Screw terminal: Chromated steel (standard) or stainless

stee

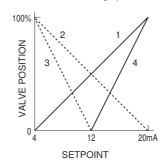
Housing material: Flame-resistant resin (black)

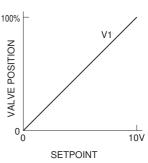
Sensitivity adjustment: 0 - 20 % of total feedback resistance

at 0 % side; 70 - 100 % at 100 % side (front) **Deadband adjustment**: 2 - 20 % (front) **Isolation**: Input to output to power

Setpoint Signal and position characteristics

1, 2, 3, 4 and V1 in the graph are I/O characteristics model suffix codes.





MODEL: KMP

INPUT SPECIFICATIONS

■ Setpoint Signal

Input resistance:Input resistor incorporated (current input)

■ Feedback Potentiometer: $100 \Omega - 10 k\Omega$ Minimum span: 50 % of total resistance

Excitation: 0.5 V DC

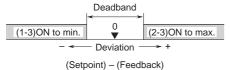
OUTPUT SPECIFICATIONS

Rated load: 24 V AC @ 1 A max. Voltage drop: 6 V @ 1 A

(OFF duration must be longer than ON duration. ON duration $% \left(1\right) =\left(1\right) \left(1\right) \left$

at the maximum of 15 minutes.)

• Output Operation (terminal No. in parentheses)



INSTALLATION

Power input

•AC: Operational voltage range: rating ±10 %,

 $50/60 \pm 2$ Hz, approx. ≤ 4 VA

Operating temperature: -5 to +55°C (23 to 131°F)
Operating humidity: 30 to 90 %RH (non-condensing)

Mounting: Surface or DIN rail **Weight**: 300 g (0.66 lb)

PERFORMANCE in percentage of span

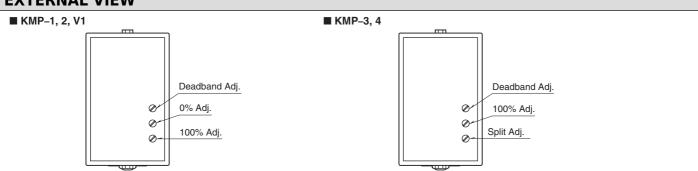
Accuracy: ±0.3 %

Insulation resistance: $\ge 100 \text{ M}\Omega$ with 500 V DC Dielectric strength: 1000 V AC @1 minute

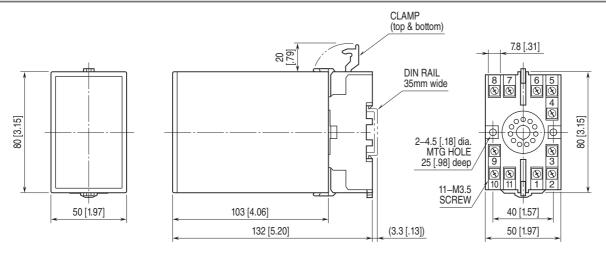
(input to output to power) 2000 V AC @1 minute

(input or output or power to ground)

EXTERNAL VIEW

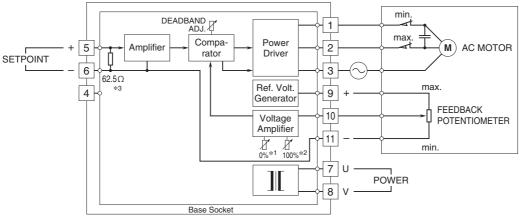


EXTERNAL DIMENSIONS & TERMINAL ASSIGNMENTS unit: mm [inch]



• When mounting, no extra space is needed between units.

SCHEMATIC CIRCUITRY & CONNECTION DIAGRAM



- *1. 100% side with KMP-3 or KMP-4.
- *2. Split adj. with KMP-3 or KMP-4.
- *3. Incorporated with KMP-1, 2, 3 or 4

MODEL: KMP

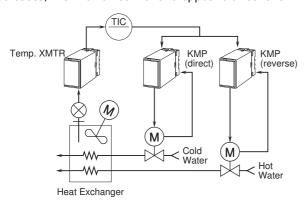
TERMINOLOGY

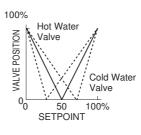
Split Control

Control in which two or more output signals are generated according to different functions by one input signal.

[Example] Control of two valves in different actions in order to keep temperature steady: one for cold water and another for hot water.

Use a reverse acting Model KMP-2 (-3) for hot water, and a direct acting Model KMP-1 (-4, -V1) for cold water. When setpoint signal increases, the hot water valve is actuated to open, while the cold water valve is actuated to close. When setpoint signal decreases, the two valves move to opposite directions.





 \triangle

Specifications are subject to change without notice.