MODEL: MA-100

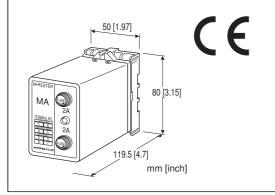
Lightning Surge Protectors for Electronics Equipment M-RESTER

LIGHTNING SURGE PROTECTOR FOR POWER SUPPLY

(2 A, 100 / 110 / 120 V AC)

Functions & Features

- Designed specifically for AC power supplies up to 2 amps
- No degradation of normal (50/60 Hz) line frequency
- Power indicator lamp provided



MODEL: MA-100[1]

ORDERING INFORMATION

Code number: MA-100[1]
 Specify a code from below for [1].
 (e.g. MA-100/CE)

[1] OPTIONS

Standards & Approvals blank: Without CE /CE: CE marking

GENERAL SPECIFICATIONS

Construction: Plug-in

Connection: M3.5 screw terminals (torque 0.8 N·m)

Screw terminal: Chromated steel

Housing material: Flame-resistant resin (black)

Monitor lamp: Green neon lamp turns on when the power is

supplied.

INSTALLATION

Operating temperature: -5 to +55°C (23 to 131°F)
Operating humidity: 30 to 90 %RH (non-condensing)

Mounting: Surface or DIN rail **Weight**: 330 g (0.73 lb)

PERFORMANCE

Discharge voltage (peak voltage)

Line to line: 190 V min. Line to ground: 410 V min. Maximum surge voltage Line to line: 350 V max. Line to ground: 700 V max.

(The maximum voltage that could pass through M-RESTER. Protected equipment must be able to withstand this voltage

for very short time period.) Response time: $\leq 0.1 \, \mu sec.$

Leakage current

Line to line: ≤ 1 mA at 150 V DC Line to ground: ≤ 1 mA at 300 V DC

Max. discharge current (Imax): 1000 A (8/ 20 μsec.)

Max. load current: 2 A

Voltage drop: \leq 2 V (50/60 Hz)

Rated line voltage: 100 V / 110 V / 120 V AC

STANDARDS & APPROVALS

EU conformity:

EMC Directive

EMI EN 61000-6-4

EMS EN 61000-6-2

Low Voltage Directive

EN 61010-1

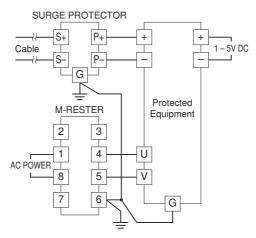
Installation Category II

Pollution Degree 2

RoHS Directive

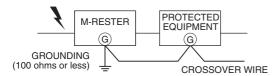
MODEL: MA-100

CONNECTION EXAMPLES



Ground one of the terminals 2, 3, 6 and 7.

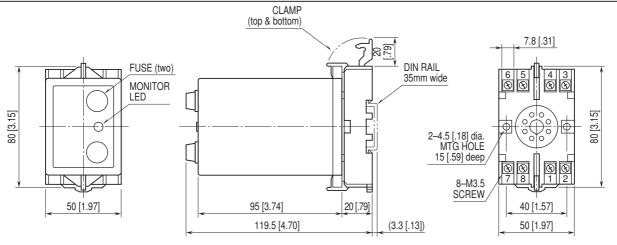
GROUNDING



A crossover wire between M-RESTER ground and ground or metallic housing of equipment is required for protection.

If the protected equipment has no ground terminal, ground the M-RESTER only.

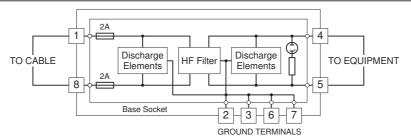
EXTERNAL DIMENSIONS & TERMINAL ASSIGNMENT unit: mm [inch]



[•] When mounting, no extra space is needed between units.

MODEL: MA-100

SCHEMATIC CIRCUITRY



 \triangle

Specifications are subject to change without notice.