**MODEL: MDCAT** 

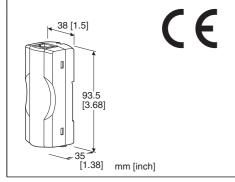
# Lightning Surge Protectors for Electronics Equipment M-RESTER

#### LIGHTNING SURGE PROTECTOR FOR ETHERNET

(PoE / 10 BASE-T / 100 BASE-TX / 1000 BASE-T)

### **Functions & Features**

- Designed specifically for Ethernet network
- Conforms with 1000 Base-T, PoE and PoE Plus
- LAN cable's shield wire can be floating or grounding by a shortcircuit bar
- DIN rail mounting



MODEL: MDCAT-[1][2]

### ORDERING INFORMATION

• Code number: MDCAT-[1][2]

Specify a code from below for each of [1] and [2].

(e.g. MDCAT-5E/DR/Q)

 Specify the specification for option code /Q (e.g. /C01)

### [1] CABLE CATEGORY

**5E**: CAT5e **6**: CAT6

# [2] OPTIONS (multiple selections)

Single mount DIN rail **blank**: Without

/DR: With single mount DIN rail

Other Options **blank**: none

/Q: Option other than the above (specify the specification)

## **SPECIFICATIONS OF OPTION: Q**

COATING (For the detail, refer to our web site.)

/C01: Silicone coating /C02: Polyurethane coating /C03: Rubber coating

### **CAUTION**

- When this unit is earthed via a DIN rail, use a steel or copper rail. Oxide film on the surface of an aluminium rail may lower the electric conductivity between this module and the ground.
- Single mount DIN rail for option code '/DR' is made of aluminum. Connect to ground with ground terminal when this DIN rail is used.

### **PACKAGE INCLUDES...**

LAN cable connected to the protected device (STP, 1 meter)

### **APPLICABLE NETWORK**

**10 BASE-T**: IEEE 802.3i **100 BASE-TX**: IEEE 802.3u **1000 BASE-T**: IEEE 802.3ab

**PoE**: IEEE 802.3af **PoE Plus**: IEEE802.3at

### **GENERAL SPECIFICATIONS**

Connection

Network: RJ-45 modular jack

Grounding: M3 screw terminal (torque 0.6 N·m)

or via DIN rail

**Screw terminal**: Nickel-plated brass

**DIN rail material**: Aluminum

Housing material: Flame-resistant resin (black)

### **INSTALLATION**

Operating temperature: -25 to +85°C (-13 to +185°F)
Operating humidity: 30 to 90 %RH (non-condensing)

Mounting: DIN Rail (TH35-7.5, 1-mm-thick)

Weight: 150 g (0.33 lb)

**MODEL: MDCAT** 

### **PERFORMANCE**

Transmission performance:

TIA/EIA-568-B.2 CAT5e (MDCAT-5E) TIA/EIA-568-B.2 CAT6 (MDCAT-6)

Surge protection: IEC 61643-21 Categories C1, C2

	LINE TO LINE (pair)		LINE	LINE
	MDCAT-5E	MDCAT-6	TO LINE (PoE)	TO EARTH
Max. continuous operating voltage (Uc)	±6V	±3.3V	±58V	±150V
Voltage protection level (Up)	±15V @2kV	±10V @2kV	±100V @2kV	±600V @4kV
Leakage current @Uc	25μΑ	5μΑ	25μΑ	5µA
Response time	≤ 4 nsec.	≤ 4 nsec.	≤ 4 nsec.	≤ 20 nsec.
Max. discharge current (Imax)	100A	100A	100A	10kA
Nominal current (I <sub>N</sub> )	1A			
Series resistance	Approx. 0Ω			

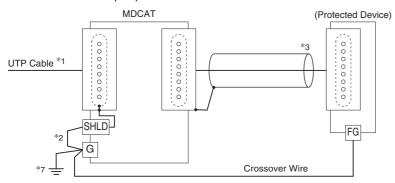
### **STANDARDS & APPROVALS**

EU conformity: EMC Directive EMI EN 61000-6-4 EMS EN 61000-6-2 RoHS Directive

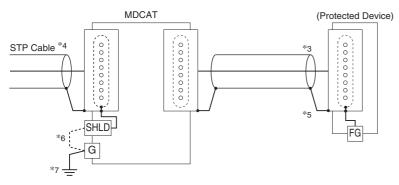
**MODEL: MDCAT** 

### **CONNECTION EXAMPLES**

#### ■ PROTECTING NON-STP (UTP) DEVICE



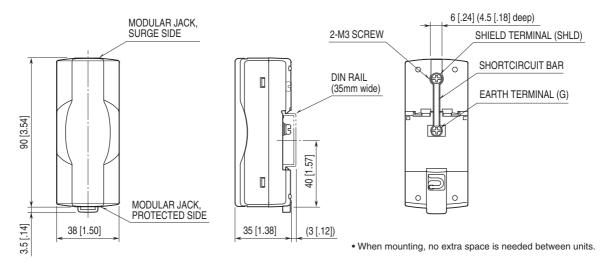
#### ■ PROTECTING STP DEVICE



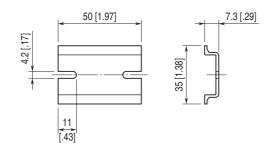
- \*1. Unshield twisted-pair cable
- \*2. Maintain the shortcircuit bar. The protected device is earthed.
- \*3. Cable included in the product package or provided by customer.
- \*4. Shield twisted-pair cable
- \*5. STP cable's shield wire serves as the crossover wiring.
- \*6. The protected device is 'earthed' when the shortcircuid bar is connected. Remove the bar in order to switch to 'floating' state.
- \*7. Use a DIN rail made of steel or copper when connecting to ground via the DIN rail.
  - Single mount DIN rail for option code '/DR' is made of aluminum.
  - Connect to ground with ground terminal when this DIN rail is used.

### **EXTERNAL DIMENSIONS** unit: mm [inch]

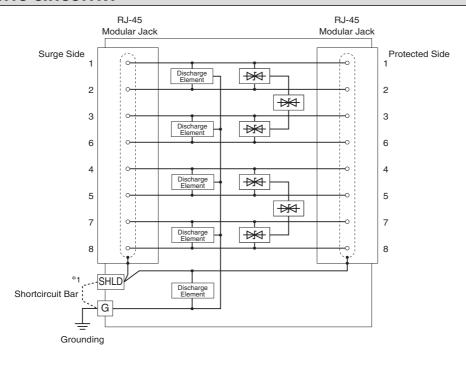
#### **■** UNIT



#### **■ DIN RAIL**



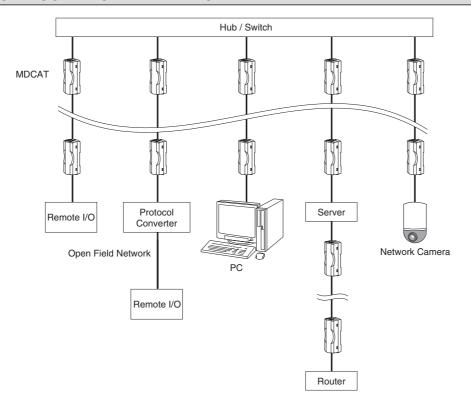
# **SCHEMATIC CIRCUITRY**



\*1. Remove the shortcircuit bar when the LAN cable's shield wire is floating. Note: Line to line (PoE): Terminal 1 & 2 to 3 & 6, 4 & 5 to 7 & 8

Line to line (pair): Terminal 1 to 2, 3 to 6, 4 to 5 and 7 to 8

## **SYSTEM CONFIGURATION EXAMPLES**



 $\Lambda$ 

Specifications are subject to change without notice.