MODEL: MDCAT-A

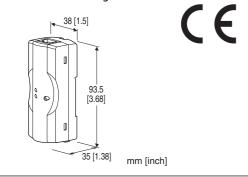
Lightning Surge Protectors for Electronics Equipment M-RESTER

LIGHTNING SURGE PROTECTOR FOR ETHERNET

(PoE / 10 BASE-T / 100 BASE-TX / 1000 BASE-T, life monitor)

Functions & Features

- Designed specifically for Ethernet network
- Conforms with 1000 Base-T, PoE and PoE Plus
- LAN cable's shield wire can be floating or grounding by a shortcircuit bar
- Pressing CHK (Check) button confirms with LEDs the life span of the surge protect device
- DIN rail mounting



MODEL: MDCAT-A-[1][2]

ORDERING INFORMATION

• Code number: MDCAT-A-[1][2]

Specify a code from below for each of [1] and [2].

(e.g. MDCAT-A-5E/DR/Q)

• Specify the specification for

 Specify the specification for option code /Q (e.g. /C01)

[1] CABLE CATEGORY

5E: CAT5e **6**: CAT6

[2] OPTIONS (multiple selections)

Single mount DIN rail **blank**: Without

/DR: With single mount DIN rail

Other Options **blank**: none

/Q: Option other than the above (specify the specification)

SPECIFICATIONS OF OPTION: Q

COATING (For the detail, refer to our web site.)

/C01: Silicone coating /C02: Polyurethane coating

/C03: Rubber coating

CAUTION

- When this unit is earthed via a DIN rail, use a steel or copper rail. Oxide film on the surface of an aluminium rail may lower the electric conductivity between this module and the ground.
- Single mount DIN rail for option code '/DR' is made of aluminum. Connect to ground with ground terminal when this DIN rail is used.

PACKAGE INCLUDES...

LAN cable connected to the protected device (STP, 1 meter)

APPLICABLE NETWORK

10 BASE-T: IEEE 802.3i **100 BASE-TX**: IEEE 802.3u **1000 BASE-T**: IEEE 802.3ab

PoE: IEEE 802.3af **PoE Plus**: IEEE802.3at

GENERAL SPECIFICATIONS

Connection

Ethernet: RJ-45 modular jack

Grounding: M3 screw terminal (torque 0.6 N·m)

or via DIN rail

Screw terminal: Nickel-plated brass

DIN rail material: Aluminum

Housing material: Flame-resistant resin (black)

Indicators: Activated by CHK (Check) button, see the status

table shown below.BAT: Green LEDALM: Red LED

Life time judged: When the number of discharges of the discharge element reaches the expected life span.

CHK button: Push button; momentary

Battery: Lithium; No recharge or replacement available. **Battery life**: 10 years (when used ≤ 2 minutes/month)

Life status table

BAT	ALM	BATTERY	DISCHARGE ELEMENT	REPLACEMENT	
ON	OFF	Normal		No Need	
ON	ON	Normal	Near End	Near	
OFF	ON	Normal	End of Life	Immediately	
OFF	OFF	Discharged	Unable to Judge	Required	

INSTALLATION

Operating temperature: -10 to +55°C (14 to 131°F)
Operating humidity: 5 to 95 %RH (non-condensing)

Mounting: DIN Rail (TH35-7.5, 1-mm-thick)

MODEL: MDCAT-A

Weight: 160 g (0.35 lb) include the attached LAN cable

PERFORMANCE

Transmission performance:

TIA/EIA-568-B.2 CAT5e (MDCAT-A-5E) TIA/EIA-568-B.2 CAT6 (MDCAT-A-6)

Surge protection: IEC 61643-21 Categories C1, C2

	LINE TO LINE (pair)		LINE	LINE		
	MDCAT-A-5E	MDCAT-A-6	TO LINE (PoE)	TO EARTH		
Max. continuous operating voltage (Uc)	±6V	±3.3V	±58V	±150V		
Voltage protection level (Up)	±15V @2kV	±10V @2kV	±100V @2kV	±600V @4kV		
Leakage current @Uc	25μΑ	5μΑ	5μΑ	5µA		
Max. discharge current (Imax)	100A	100A	100A	10kA		
Nominal current (I _N)	1A					
Series resistance	Approx. 0Ω					
Insertion loss	≤ 3dB					

STANDARDS & APPROVALS

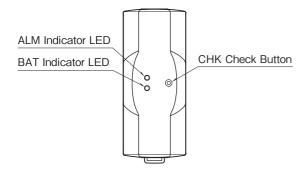
EU conformity:

EMC Directive EMI EN 61000-6-4

EMS EN 61000-6-2

RoHS Directive

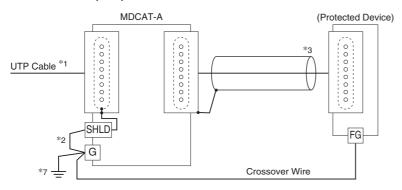
EXTERNAL VIEW



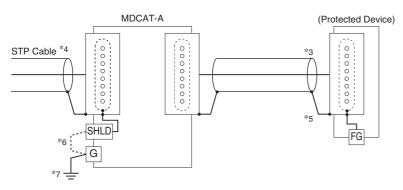
MODEL: MDCAT-A

CONNECTION EXAMPLES

■ PROTECTING NON-STP (UTP) DEVICE



■ PROTECTING STP DEVICE

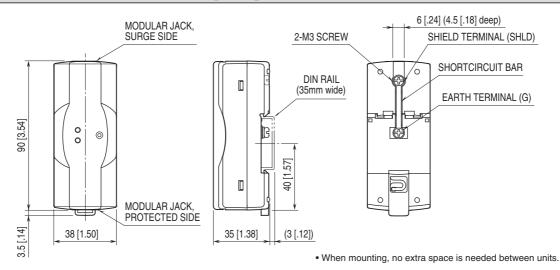


- *1. Unshield twisted-pair cable
- *2. Maintain the shortcircuit bar. The protected device is earthed.
- *3. Cable included in the product package or provided by customer.
- *4. Shield twisted-pair cable
- *5. STP cable's shield wire serves as the crossover wiring.
- *6. The protected device is 'earthed' when the shortcircuit bar is connected. Remove the bar in order to switch to 'floating' state.
- *7. Use a DIN rail made of steel or copper when connecting to ground via the DIN rail. Single mount DIN rail for option code '/DR' is made of aluminum.

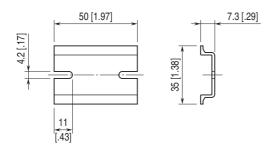
Connect to ground with ground terminal when this DIN rail is used.

EXTERNAL DIMENSIONS unit: mm [inch]

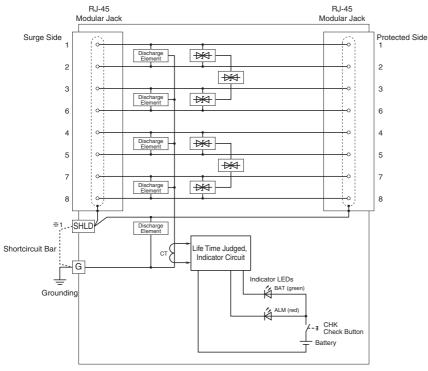
■ UNIT



■ DIN RAIL

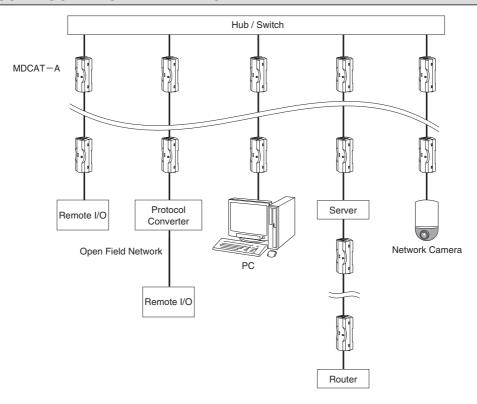


SCHEMATIC CIRCUITRY



*1. Remove the shortcircuit bar when the LAN cable's shield wire is floating. Note: Line to line (PoE): Terminal 1 & 2 to 3 & 6, 4 & 5 to 7 & 8 Line to line (pair): Terminal 1 to 2, 3 to 6, 4 to 5 and 7 to 8

SYSTEM CONFIGURATION EXAMPLES



 Λ

Specifications are subject to change without notice.