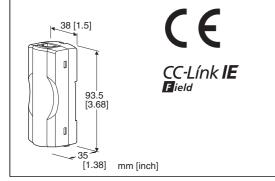
Lightning Surge Protectors for Electronics Equipment M-RESTER

LIGHTNING SURGE PROTECTOR FOR CC-Link IE Field Network

Functions & Features

- Recommended for CC-Link IE Field Network
- LAN cable's shield wire can be floating or grounding by a shortcircuit bar
- DIN rail mounting
- Grounding with M3 screw terminal or via DIN rail



MODEL: MDCAT-NC-5E

ORDERING INFORMATION

• Code number: MDCAT-NC-5E

CABLE CATEGORY

5E: CAT5e

PACKAGE INCLUDES...

LAN cable connected to the protected device (Compatible cable with CC-Link IE Field Network, 0.5 meters)

APPLICABLE NETWORK

Applicable network: CC-Link IE Field Network

Applicable cable: Compatible cable wiith CC-Link IE Field

Network

GENERAL SPECIFICATIONS

Connection

Network: RJ-45 modular jack

Grounding: M3 screw terminal (torque 0.6 N·m)

or via DIN rail

Screw terminal: Nickel-plated brass

Housing material: Flame-resistant resin (black)

INSTALLATION

Operating temperature: -25 to +85°C (-13 to +185°F)
Operating humidity: 10 to 90 %RH (non-condensing)

Mounting: DIN Rail (TH35-7.5, 1-mm-thick)

When this unit is earthed via a DIN rail, use a steel or copper rail. Oxide film on the surface of an aluminium rail may lower the electric conductivity between this module and the ground.

Weight: 150 g (0.33 lb)

PERFORMANCE

Max. continuous operating voltage (Uc):

Line to line 1: ±6 V Line to line 2: ±58 V Line to earth: ±150 V Voltage protection level (Up):

Line to line 1: ± 15 V (@2 kV, 1.2/50 μ sec.) Line to line 2: ± 100 V (@2 kV, 1.2/50 μ sec.) Line to earth: ± 600 V (@4 kV, 1.2/50 μ sec.)

Response time:

Line to line 1: 4 nsec. Line to line 2: 4 nsec. Line to earth: 20 nsec. Leakage current @Uc: Line to line 1: 25 µA Line to line 2: 5 µA Line to earth: 5 µA

Max. discharge current (Imax)

Line to line 1: 100 A (8/20 μ sec.) Line to line 2: 100 A (8/20 μ sec.) Line to earth: 10 kA (8/20 μ sec.)

Nominal current (I_N): 1 A Series resistance: approx. 0 Ω

Transmission performance: TIA/EIA-568-B.2 CAT5e **Surge protection**: IEC 61643-21 Categories C1, C2

Note: "Line to line 1" stands for electrodes 1 - 2, 3 - 6, 4 - 5 and 7 - 8, "line to line 2" stands for electrodes 1 - 2 - 3 or

6 and 4 or 5 - 7 or 8 of RJ-45 Modular jack.

STANDARDS & APPROVALS

EU conformity:

EMC Directive

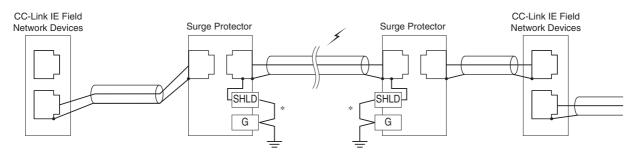
EMI EN 61000-6-4

EMS EN 61000-6-2

RoHS Directive

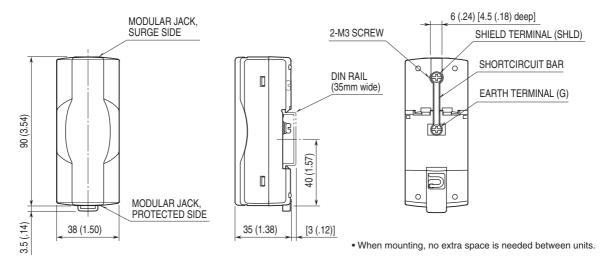
CONNECTION EXAMPLES

- Install the lightning surge protectors in places where it is considered that lightning surge may enter (where panels/cabinets are greatly separated, such as outdoor wiring).
- The maximum number of surge protectors that can be installed between devices is two (2). Take into account insertion loss 1 dB per surge protector as a rough indication.
- Refer to "CC-Link IE Field Network Cable Installation Manual" issued by CC-Link Partner Association for details.

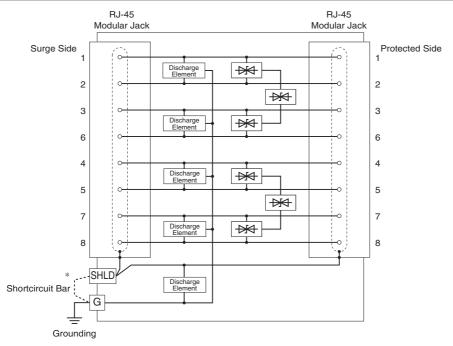


* LAN cable's shield wire (SHLD) is 'earthed' when shortcircuit bar is connected. Make sure to connect the shortcircuit bar when you use shielded LAN cable.

EXTERNAL DIMENSIONS unit: mm [inch]



SCHEMATIC CIRCUITRY



^{*}Remove the shortcircuit bar to make the LAN cable's shield wire floating.



Specifications are subject to change without notice.