Lightning Surge Protectors for Electronics Equipment M-RESTER

LIGHTNING SURGE PROTECTOR FOR POWER SUPPLY USE

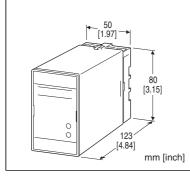
(DC power use)

Functions & Features

- Designed specifically for DC power supplies up to 5 amps
- Absorbing surges only without affecting instrumentation
- signal
- Indicator LED for surge absorber failure
- Fuse provided for detaching the discharge elements

Typical Applications

- Power supplies for control equipment
- Relays, level switches, proximity switches
- Protecting the output side of a switching regulator type power supply



MODEL: MDH-[1]

ORDERING INFORMATION

• Code number: MDH-[1] Specify a code from below for [1]. (e.g. MDH-24)

[1] OPERATIONAL VOLTAGE

12: 12 V DC24: 24 V DC48: 48 V DC

GENERAL SPECIFICATIONS

Construction: Plug-in Connection: M3.5 screw terminals (torque 0.8 N·m) Screw terminal: Chromated steel Housing material: Flame-resistant resin (black) Alarm indicator: Red LEDs turn off with error

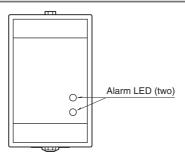
INSTALLATION

Operating temperature: -5 to +55°C (23 to 131°F) Operating humidity: 30 to 90 %RH (non-condensing) Mounting: Surface or DIN rail Weight: 250 g (0.55 lb)

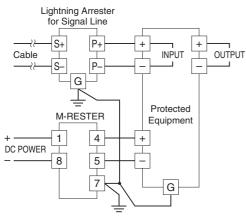
PERFORMANCE

Max. continuous operating voltage: 15 V DC (MDH-12) 30 V DC (MDH-24) 70 V DC (MDH-48) Discharge voltage (peak voltage) Line to line: 24 V min. (MDH-12) 50 V min. (MDH-24) 88 V min. (MDH-48) Line to ground: ±380 V min. Maximum surge voltage Line to line: 70 V max. (MDH-12) 140 V max. (MDH-24) 210 V max. (MDH-48) Line to ground: ±700 V max. (The maximum voltage that could pass through M-RESTER. Protected equipment must be able to withstand this voltage for very short time period.) **Response time**: $\leq 0.1 \ \mu sec$. Leakage current Line to line (including the current consumed by LEDs) ≤ 15 mA at 15 V DC (MDH-12) ≤ 15 mA at 30 V DC (MDH-24) ≤ 20 mA at 70 V DC (MDH-48) Line to ground: \leq 1 mA at ±380 V DC Discharge current capacity: 2000 A (8 / 20 µsec.) Maximum load current: 5 A Voltage drop: $\leq 1 \text{ V}$

EXTERNAL VIEW

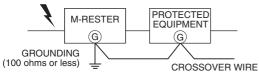


CONNECTION EXAMPLES



Ground one of the terminals 2, 3, 6 and 7.

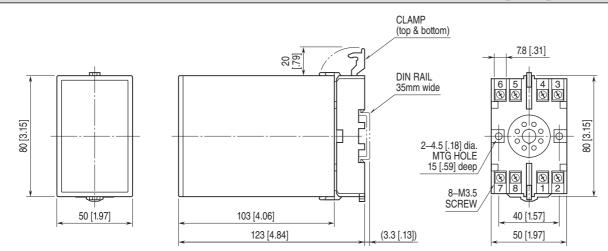
GROUNDING



A crossover wire between M-RESTER ground and ground or metallic housing of equipment is required for protection. If the protected equipment has no ground terminal, ground the M-RESTER only.

MODEL: MDH

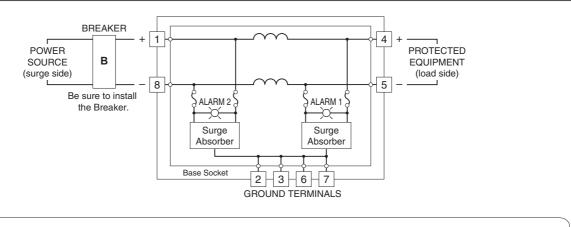
EXTERNAL DIMENSIONS & TERMINAL ASSIGNMENTS unit: mm [inch]



• When mounting, no extra space is needed between units.

SCHEMATIC CIRCUITRY

 \mathbb{A}



Specifications are subject to change without notice.