MODEL: MMAJ

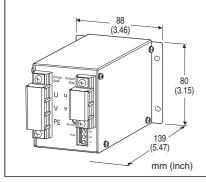
Lightning Surge Protectors for Electronics Equipment M-RESTER

LIGHTNING SURGE PROTECTOR FOR POWER SUPPLY USE

(fast response: 3 nsec.)

Functions & Features

- Designed to protect equipment from induced lightning surges entering through power supply cables
- High discharge current capacity type with a maximum of 20 kA is available.
- Degraded head element is automatically separated from the power lines by the incorporated thermal breaker, and the LED lamp (turns off) and the relay contact alert the failure status.
- Conforms to IEC 61643-1 Class II, III



MODEL: MMAJ-[1][2][3][4]

ORDERING INFORMATION

• Code number: MMAJ-[1][2][3][4]

Specify a code from below for each of [1] through [4]. (e.g. MMAJ-10020MA)

[1] OPERATIONAL VOLTAGE

100: 100 V / 110 V / 120 V AC **200**: 200 V / 220 V / 240 V AC

[2] LOAD CURRENT

10: 10 A **20**: 20 A **30**: 30 A

[3] MAXIMUM DISCHARGE CURRENT

L: 10 kA M: 20 kA

[4] ALARM OUTPUT

A: With Y: Without

GENERAL SPECIFICATIONS

Construction: Wall-mounted, front terminals; terminal cover

provided

Surge protection type: Surge energy limiting type two-port

SPD

Connection

Line: M4 screw terminal (torque: 1.2 N·m)

Alarm output: Tension clamp

Applicable wire size: 0.33 to 1.5 mm²

(6 to 7 mm² exposed)

Screw terminal: Nickel-plated steel

Housing material: Steel plate t = 1.2 (black)

Alarm output: SPDT relay contact trips when the thermal

breaker operates.

Normal

Output terminal A1 - C: Open Output terminal A2 - C: Close

Thermal breaker operating or power off

Output terminal A1 - C: Close Output terminal A2 - C: Open

Rated load:

250 V AC @1 A ($\cos \emptyset = 1$) 24 V DC @1 A (resistive load)

Maximum switching voltage: 250 V AC or 24 V DC **Maximum switching power**: 250 VA or 24 W

Minimum load: 5 V DC @ 20 mA

Safety function: Thermal breaker incorporated

Monitor LED: Green LED; ON in normal conditions OFF in failure conditions (power off or thermal breaker operating)

INSTALLATION

Operating temperature: -5 to +55°C (23 to 131°F)
Operating humidity: 30 to 90 %RH (non-condensing)

Mounting: Surface Weight: 1.6 kg (3.5 lb)

MODEL: MMAJ

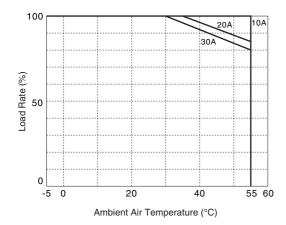
PERFORMANCE

Surge protection: IEC 61643-1 Class II, III

	MMAJ-100xxx	MMAJ-200xxx
Max. Continuous Operating Voltage (Uc)	132V AC	264V AC
Operational Volatge Range *1	$85 - 132 \mathrm{VAC}$	$170 - 264 \mathrm{V\ AC}$
Discharge Voltage (Vmin)	Line to line: 190V Line to earth: 300V	Line to line: 380V Line to earth: 450V
Voltage Protection Level (Up)	900V	1500V
Leakage Current @ Uc	Line to line: Without Alarm 6mA, With Alarm 20mA Line to earth: 10µA	
Nominal Discharge Current (In)	MMAJ-xxL: 5kA MMAJ-xxM: 10kA	
Max. Load Current *2	MMAJ-x10: 10A MMAJ-x20: 20A MMAJ-x30: 30A	
Voltage Drop	≤1V	
Surge Energy Attenuation Ratio @8/20 µs (Line to earth)	MMAJ-10010: -56 dB MMAJ-10020: -56 dB MMAJ-10030: -40 dB	MMAJ-20010: -53 dB MMAJ-20020: -53 dB MMAJ-20030: -40 dB
Response Time (Line to line)	3 nsec.	
Insulation Resistance	≥100MΩ with 500V DC (line to alarm output to housing)	
Dielectric Strength	2000V AC @1 minute (line to alarm output to housing)	

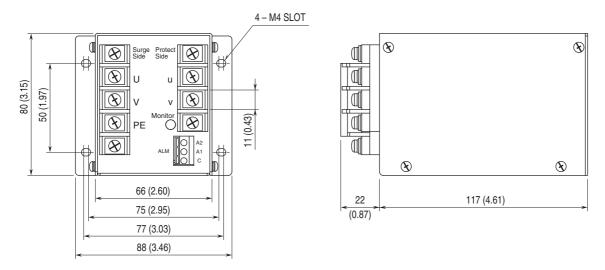
^{*1.} MMAJ is operational as an SPD despite the voltage less than the minimum. However, the functions of the monitor LED and the alarm output are not guaranteed.

■ DERATING CURVE

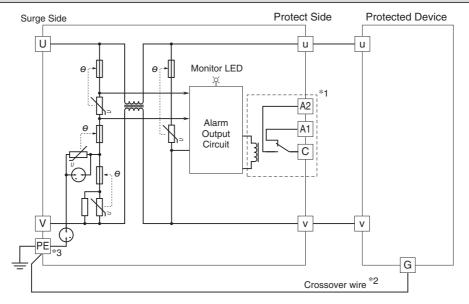


^{*2.} Refer to Derating Curve

EXTERNAL DIMENSIONS & TERMINAL ASSIGNMENTS unit: mm [inch]



SCHEMATIC CIRCUITRY & CONNECTION DIAGRAM



- θ: Thermal breaker
- *1. Sections enclosed with broken line are applicable for "alarm output" option. The schematic shows the relay contact status of a thermal trip or power off.
- *2. Be sure to make a cross-wire. If the protected device has no earth terminal, earth only the MMAJ.
- *3. "PE" stands for "Protective Earth". Besides "PE" M-RESTER has a terminal called "G", both terminals are for grounding.



Specifications are subject to change without notice.