MODEL: MTL

Plug-in Signal Conditioners M-UNIT

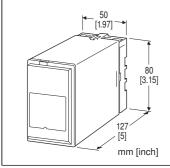
2-WIRE STRAIN GAUGE TRANSMITTER

Functions & Features

- Used in conjunction with bridge type strain gauges utilized in load cells, pressure transducers, etc.
- Excitation in pulses enables use with strain gauges of the bridge resistance 350 $\boldsymbol{\Omega}$
- · Non-isolated
- \bullet Zero adjustment range: 0 to 80 %, span adjustment range 100 to 20 %
- High-density mounting

Typical Applications

- · Weighing system for tanks, hoppers, silos
- · Weighing system using cranes
- Float level meter utilizing strain gauges



MODEL: MTL-[1][2]

ORDERING INFORMATION

• Code number: MTL-[1][2]

Specify a code from below for each of [1] and [2].

(e.g. MTL-2/Q)

 Specify the specification for option code /Q (e.g. /C01/S01)

[1] INPUT STRAIN GAUGE

2: 2 mV/V0: Specify

[2] OPTIONS

blank: none

/Q: With options (specify the specification)

SPECIFICATIONS OF OPTION: Q (multiple selections)

COATING (For the detail, refer to our web site.)

/C01: Silicone coating /C02: Polyurethane coating

/C03: Rubber coating
TERMINAL SCREW MATERIAL

/S01: Stainless steel

GENERAL SPECIFICATIONS

Construction: Plug-in

Connection: M3.5 screw terminals

Screw terminal: Chromated steel (standard) or stainless

steel

Housing material: Flame-resistant resin (black) Zero adjustments (tare): 0 - 80 % (front) Span adjustment (sensitivity): 100 - 20% (front)

INPUT SPECIFICATIONS

Input: Bridge voltage from load cells Rated output from strain gauge: 2 mV/V Nominal bridge resistance: 350 Ω minimum

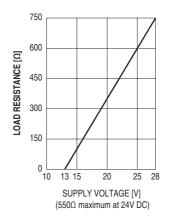
Excitation: 5 V voltage pulse

OUTPUT SPECIFICATIONS

Output: 4 - 20 mA DC

Load resistance vs. supply voltage: Load Resistance (Ω) = (Supply Voltage (V) - 13 (V)) \div 0.02 (A)

(including leadwire resistance)



INSTALLATION

Supply voltage: 13 - 28 V DC

Operating temperature: -5 to +60°C (23 to 140°F)
Operating humidity: 30 to 90 %RH (non-condensing)

Mounting: Surface or DIN rail **Weight**: 200 g (0.44 lb)

PERFORMANCE in percentage of span

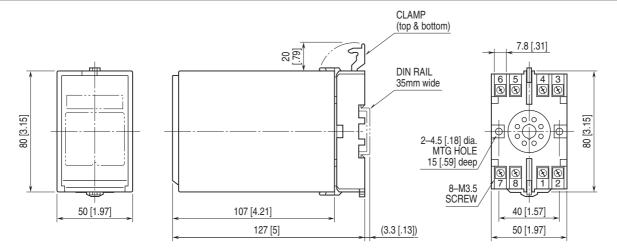
Accuracy: ±0.2 %

Temp. coefficient: ± 0.02 %/°C (± 0.01 %/°F) Response time: ≤ 0.5 sec. (0 - 90 %)

Dielectric strength: 2000 V AC @1 minute (input or output

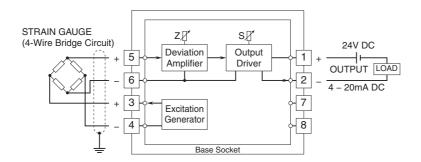
to ground)

EXTERNAL DIMENSIONS & TERMINAL ASSIGNMENTS unit: mm [inch]



• When mounting, no extra space is needed between units.

SCHEMATIC CIRCUITRY & CONNECTION DIAGRAM



 Λ

Specifications are subject to change without notice.