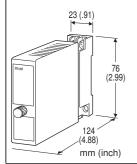
Super-mini Signal Conditioners Mini-M Series

EXTENDER MODULE

Functions & Features

• This Extender module is able to connect isolated transducers other than Mini-M modules to communication controllers (model: M2BC, M2BD)

• Convenient when changing current signal into voltage signal thanks to 250 Ω built-in receiving resistor.



MODEL: M2BW

ORDERING INFORMATION

Code number: M2BW

GENERAL SPECIFICATIONS

Construction: Plug-in Connection: M3 screw terminals (torque 0.8 N·m) Housing material: Flame-resistant resin (black) Built-in resistor: 5 - 8 shortcircuit connection

INPUT & OUTPUT

Internal resistance: $250 \Omega (2 W)$ Allowable excitation voltage: -30 - +30 VWhen mounting with analog communication controller (model: M2BC, M2BD), install an isolated signal conditioner on the same control panel as the input. Do not connect other instruments to input terminals.

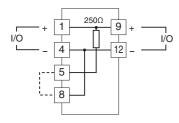
INSTALLATION

Operating temperature: 0 to 55°C (32 to 131°F) Operating humidity: 30 to 90 %RH (non-condensing) Mounting: Surface or DIN rail Weight: 150 g (0.33 lb)

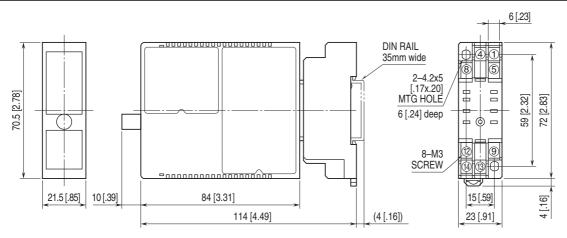
PERFORMANCE in percentage of span

Accuracy: ± 0.1 % (with internal resistor) Temp. coefficient: ± 0.003 %/°C (± 0.002 %/°F) (with internal resistor)

CONNECTION DIAGRAM



EXTERNAL DIMENSIONS unit: mm [inch]



• When mounting, no extra space is needed between units.

