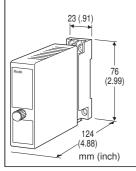
MODEL: M2VV

## **Super-mini Signal Conditioners Mini-M Series**

#### **VOLTAGE DIVIDER**

#### **Functions & Features**

- Steps down a voltage too high to be input to a general transmitter
- Divided to 1/1000 or by a specified ratio



**MODEL:** M2VV-[1][2]

### ORDERING INFORMATION

Code number: M2VV-[1][2]

Specify a code from below for each of [1] and [2].

(e.g. M2VV-1/Q)

- Special ratio (e.g. 1/300)
- Specify the specification for option code /Q (e.g. /C01/S01)

# [1] DIVIDING RATIO

**1**: 1/1000 **0**: Specify

#### [2] OPTIONS

Other Options **blank**: none

/Q: Option other than the above (specify the specification)

## **SPECIFICATIONS OF OPTION: Q (multiple selections)**

COATING (For the detail, refer to our web site.)

/C01: Silicone coating /C02: Polyurethane coating /C03: Rubber coating /C04: Polyolefin coating TERMINAL SCREW MATERIAL

/S01: Stainless steel

## **GENERAL SPECIFICATIONS**

Construction: Plug-in

Connection: M3 screw terminals (torque 0.8 N·m)

Screw terminal: Chromated steel (standard) or stainless

steel

Housing material: Flame-resistant resin (black)

#### **INPUT & OUTPUT**

**Dividing ratio**: 1/300 - 1/1000

Input voltage: Any specific DC voltage value up to ±1200 V

Input resistance: Approx. 1.1 M $\Omega$ 

Output voltage: Input Voltage  $\times$  Dividing Ratio Output resistance: Approx. 1.1 k $\Omega$  with 1/1000 ratio; Output Resistance [k $\Omega$ ]  $\approx$  Dividing Ratio  $\times$  1100

## **INSTALLATION**

Operating temperature: -5 to +60°C (23 to 140°F)
Operating humidity: 30 to 90 %RH (non-condensing)

Mounting: Surface or DIN rail

(Multiple installation bases can not be used.)

**Weight**: 150 g (0.33 lb)

### **PERFORMANCE** in percentage of dividing ratio

Accuracy: ±0.2 %

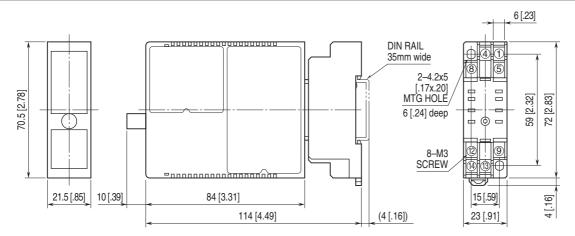
Temp. coefficient:  $\pm 0.005$  %/°C ( $\pm 0.003$  %/°F) Insulation resistance:  $\geq 100$  M $\Omega$  with 500 V DC

Dielectric strength: 2000 V AC @1 minute (input or output

to ground)

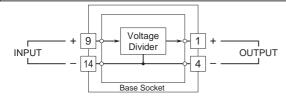
MODEL: M2VV

# **EXTERNAL DIMENSIONS & TERMINAL ASSIGNMENTS** unit: mm [inch]



• When mounting, no extra space is needed between units.

# **SCHEMATIC CIRCUITRY & CONNECTION DIAGRAM**



 $\Lambda$ 

Specifications are subject to change without notice.