Super-mini Signal Conditioners Mini-M Series

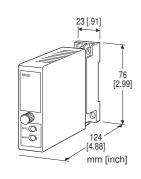
ISOLATOR

Functions & Features

- Galvanically isolating the input and output signals
- Universal power input
- High-density mounting

Typical Applications

- Isolation between control room and field instrumentation
- Eliminating ground loops



MODEL: M2YV-[1][2]-[3][4]

ORDERING INFORMATION

- Code number: M2YV-[1][2]-[3][4] Specify a code from below for each of [1] through [4]. (e.g. M2YV-6A-M/Q)
- Specify the specification for option code /Q (e.g. /C01/V01)

[1] INPUT

Current A: 4 - 20 mA DC (Input resistance 250 Ω) Voltage 6: 1 - 5 V DC (Input resistance 1 M Ω min.)

[2] **OUTPUT**

Current A: 4 - 20 mA DC (Load resistance 750 Ω max.) Voltage 6: 1 - 5 V DC (Load resistance 5000 Ω min.)

[3] POWER INPUT

AC Power M: 85 - 264 V AC (Operational voltage range 85 - 264 V, 47 - 66 Hz) DC Power R2: 11 – 27 V DC (Operational voltage range 11 – 27 V, ripple 10 %p-p max.)

[4] OPTIONS

blank: none
/Q: With options (specify the specification)

SPECIFICATIONS OF OPTION: Q (multiple selections)

COATING (For the detail, refer to our web site.) /C01: Silicone coating /C02: Polyurethane coating /C03: Rubber coating /C04: Polyolefin coating ADJUSTMENT /V01: Multi-turn fine adjustment TERMINAL SCREW MATERIAL /S01: Stainless steel

GENERAL SPECIFICATIONS

Construction: Plug-in Connection: M3 screw terminals (torque 0.8 N·m) Screw terminal: Chromated steel (standard) or stainless steel Housing material: Flame-resistant resin (black) Isolation: Input to output to power Overrange output: Approx. -10 to +120 % at 1 - 5 ∨ Zero adjustment: -5 to +5 % (front) Span adjustment: 95 to 105 % (front)

INPUT SPECIFICATIONS

■ DC Current: Shunt resistor attached to the input terminals (0.5 W)

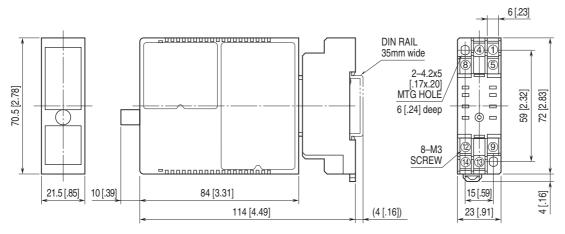
INSTALLATION

Power Consumption •AC: Approx. 3 VA at 100 V Approx. 4 VA at 200 V Approx. 5 VA at 264 V •DC: Approx. 3 W Operating temperature: -5 to +55°C (23 to 131°F) Operating humidity: 30 to 90 %RH (non-condensing) Mounting: Surface or DIN rail Weight: 150 g (0.33 lb)

PERFORMANCE in percentage of span

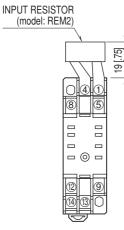
Accuracy: $\pm 0.1 \%$ Temp. coefficient: $\pm 0.015 \%/^{\circ}C (\pm 0.008 \%/^{\circ}F)$ Response time: $\leq 0.5 \text{ sec.} (0 - 90 \%)$ Line voltage effect: $\pm 0.1 \%$ over voltage range Insulation resistance: $\geq 100 \text{ M}\Omega$ with 500 V DC Dielectric strength: 2000 V AC @1 minute (input to output to power to ground)

EXTERNAL DIMENSIONS unit: mm [inch]



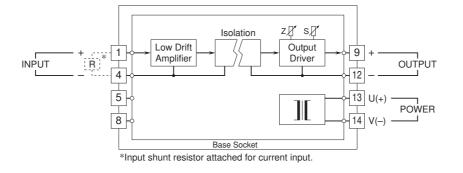
• When mounting, no extra space is needed between units.

TERMINAL ASSIGNMENTS unit: mm [inch]



Input shunt resistor attached for current input.

SCHEMATIC CIRCUITRY & CONNECTION DIAGRAM



Specifications are subject to change without notice.