MODEL: M6DPS2

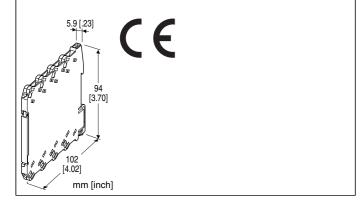
#### **Euro Terminal Ultra-Slim Signal Conditioners M6D Series**

### **POWER SUPPLY MODULE**

(dual redundant)

#### **Functions & Features**

- Supplies power to the M6D modules mounted on the Installation Base
- · High-density mounting
- Power indicator LED



MODEL: M6DPS2-R[1]

## ORDERING INFORMATION

Code number: M6DPS2-R[1]
 Specify a code from below for [1].
 (e.g. M6DPS2-R/Q)

• Specify the specification for option code /Q (e.g. /C01)

### **POWER INPUT**

DC Power **R**: 24 V DC

(Operational voltage range 22 - 27 V, ripple 10 %p-p max.)

### [1] OPTIONS

Other Options **blank**: none

/Q: Option other than the above (specify the specification)

#### **SPECIFICATIONS OF OPTION: Q**

COATING (For the detail, refer to our web site.)

/C01: Silicone coating /C02: Polyurethane coating

# **GENERAL SPECIFICATIONS**

Connection: Euro terminal (torque 0.3 N·m)

Applicable wire size: 0.2 to 2.5 mm<sup>2</sup>, stripped length 8 mm

**Housing material**: Flame-resistant resin (black) **Power indicator LED**: Green LED turns on when the power is

supplied.

### **INSTALLATION**

Power input: 2 A (Total current consumed by signal conditioners on the base must be 2 A or less.)

Operating temperature: -20 to +55°C (-4 to +131°F)

Operating humidity: 30 to 90 %RH (non-condensing)

Mounting: Installation Base (model: M6DBS)

Weight: 60 g (2.1 oz)

#### **PERFORMANCE**

Insulation resistance:  $\geq 100 \text{ M}\Omega$  with 500 V DC

Dielectric strength: 2000 V AC @1 minute (power to ground)

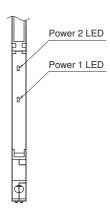
### **STANDARDS & APPROVALS**

EU conformity: EMC Directive EMI EN 61000-6-4 EMS EN 61000-6-2 RoHS Directive

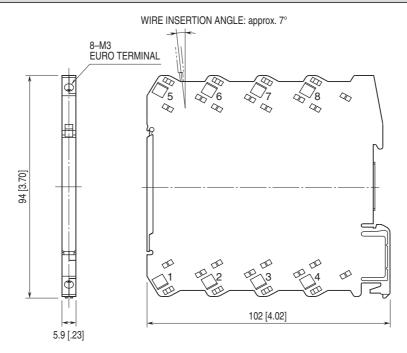
MODEL: M6DPS2

## **EXTERNAL VIEW**

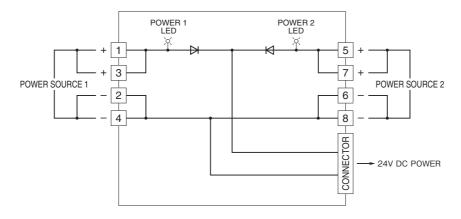
(With the cover open)



# **EXTERNAL DIMENSIONS & TERMINAL ASSIGNMENTS** unit: mm [inch]



# **SCHEMATIC CIRCUITRY & CONNECTION DIAGRAM**



MODEL: M6DPS2



Specifications are subject to change without notice.