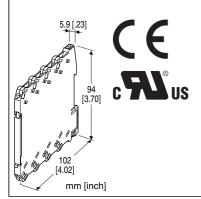
Euro Terminal Ultra-Slim Signal Conditioners M6D Series

INPUT LOOP POWERED ISOLATOR

Functions & Features

- 5.9-mm wide ultra-slim design
- Low profile allows the M6D module mounted in a 120-mm deep panel
- Loop-powered design eliminates output loop power supply
- Two isolators housed in one enclosure
- High-density mounting



MODEL: M6DSN-[1]DD[2]

ORDERING INFORMATION

• Code number: M6DSN-[1]DD[2] Specify a code from below for each of [1] and [2].

- (e.g. M6DSN-2DD/UL/Q)
- Specify the specification for option code /Q (e.g. /C01)

[1] NO. OF CHANNELS

1: 1 channel **2**: 2 channels

INPUT

Current D: 0 - 20 mA DC (4 - 20 mA DC)

OUTPUT

Current D: 0 - 20 mA DC (4 - 20 mA DC)

[2] OPTIONS (multiple selections)

Standards & Approvals blank: CE marking /UL: UL approval, CE marking Other Options blank: none /Q: Option other than the above (specify the specification)

SPECIFICATIONS OF OPTION: Q

COATING (For the detail, refer to our web site.) /C01: Silicone coating /C02: Polyurethane coating

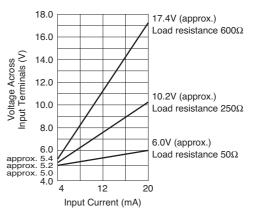
GENERAL SPECIFICATIONS

Connection: Euro terminal (torque 0.3 N·m) Applicable wire size: 0.2 to 2.5 mm², stripped length 8 mm Housing material: Flame-resistant resin (black) Isolation: Input to output; between channels Span adjustments: ± 0.5 % (front)

INPUT & OUTPUT

Equivalent input impedance: 250Ω plus load resistance with 20 mA input Operational range: 0.05 - 40 mA DC (Accuracy is assured within 0.05 - 22 mA) Minimum operating current: 0.05 mA

Load resistance: 0 – 600 Ω



INSTALLATION

Operating temperature: -20 to +55°C (-4 to +131°F) Operating humidity: 30 to 90 %RH (non-condensing) Mounting: Installation Base (model: M6DBS) or DIN rail Weight: 60 g (2.1 oz)

PERFORMANCE in percentage of span

Accuracy: $\pm 0.1 \%$ Temp. coefficient: $\pm 0.015 \%/^{\circ}C (\pm 0.008 \%/^{\circ}F)$ Response time: Approx. 20 msec. (0 - 90 %, 250 Ω load) Load effect: (factory-calibrated with 250 Ω load) $0.004\%/\Omega (0 - 600 \Omega)$ Insulation resistance: $\ge 100 M\Omega$ with 500 V DC Dielectric strength: 1500 V AC @1 minute (input to output) 2000 V AC @1 minute (between channels) 2000 V AC @1 minute (input or output to ground)

STANDARDS & APPROVALS

EU conformity: EMC Directive

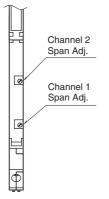
EMI EN 61000-6-4 EMS EN 61000-6-2 RoHS Directive

Approval:

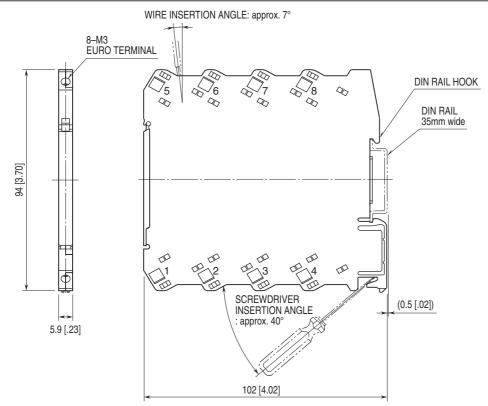
UL/C-UL nonincendive Class I, Division 2, Groups A, B, C, and D hazardous locations (ANSI/ISA-12.12.01, CAN/CSA-C22.2 No.213) UL/C-UL general safety requirements (UL 61010-1, CAN/CSA-C22.2 No.61010-1)

EXTERNAL VIEW

(With the cover open)

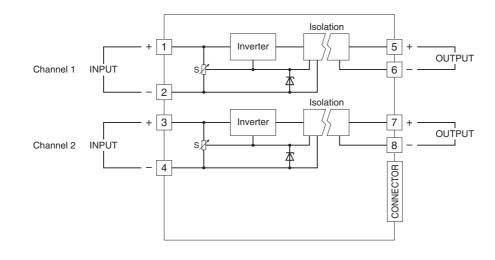


EXTERNAL DIMENSIONS & TERMINAL ASSIGNMENTS unit: mm [inch]



• When mounting, no extra space is needed between units.

SCHEMATIC CIRCUITRY & CONNECTION DIAGRAM



Specifications are subject to change without notice.