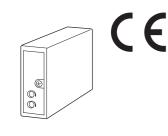
Dual Output Super-mini Signal Conditioners Pico-M Series

CONTROL OUTPUT ISOLATOR

(CE)

Functions & Features

- Providing an isolated DC output at the Installation Base terminals
- Detecting opencircuit at the output loop
- Space-saving, easy-to-maintain, multi-channel installation base



MODEL: M8YC1-AA-R[1]

ORDERING INFORMATION

• Code number: M8YC1-AA-R[1] Specify a code from below for [1].

(e.g. M8YC1-AA-R/Q)

• Specify the specification for option code /Q (e.g. /C01/V01)

INPUT

Current A: 4 – 20 mA DC (Input resistance 250 Ω)

OUTPUT

Current A: 4 – 20 mA DC (Load resistance 550 Ω max.)

POWER INPUT

DC Power R: 24 V DC (Operational voltage range 24 V \pm 10 %, ripple 10 %p-p max.)

[1] OPTIONS

blank: none
/Q: With options (specify the specification)

SPECIFICATIONS OF OPTION: Q (multiple selections)

COATING (For the detail, refer to our web site.) **/C01**: Silicone coating

/C02: Polyurethane coating/C03: Rubber coatingADJUSTMENT/V01: Multi-turn fine adjustment

RELATED PRODUCTS

• Installation Base or Single Mount Base Socket (model: M8BSx)

This unit must be mounted on dedicated base or socket except Model M8BS2 base.

(The opencircuit detection is canceled, when mounted on M8BS-1-1.)

GENERAL SPECIFICATIONS

Construction: Plug-in Mounting screw: M3 screw (torque 0.3 N·m) Housing material: Flame-resistant resin (black) Power supply: Via the Installation Base terminals (model: M8BSx) (Model M8BS2 is not usable for the M8YC1.) Isolation: Input to output to power Zero adjustment: -2 to +2 % (front) Span adjustment: 98 to 102 % (front) Opencircuit detection: input current 0 mA when the output loop is open.

INPUT SPECIFICATIONS

DC Current: Input resistor incorporated

OUTPUT SPECIFICATIONS

The output goes below 0 % when the input loop is open.

INSTALLATION

Current consumption: Approx. 50 mA Operating temperature: 0 to 55°C (32 to 131°F) Operating humidity: 30 to 95 %RH (non-condensing) Mounting: Installation Base (model: M8BSx) (Model M8BS2 is not usable for the M8YC1.) Weight: 70 g (2.5 oz)

PERFORMANCE in percentage of span

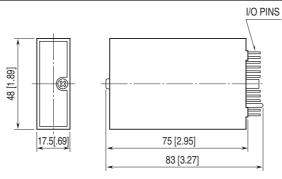
Accuracy: $\pm 0.1 \%$ Temp. coefficient: $\pm 0.02 \%/^{\circ}C (\pm 0.01 \%/^{\circ}F)$ Response time: $\leq 15 \text{ msec.} (0 - 90 \%)$ Line voltage effect: $\pm 0.1 \%$ over voltage range Insulation resistance: $\geq 100 \text{ M}\Omega$ with 500 V DC Dielectric strength: 1500 V AC @1 minute(input or power to output to ground) 500 V AC @1 minute(input to power) SWC test: ANSI/IEEE-C37.90.1-1989

M8YC1 SPECIFICATIONS

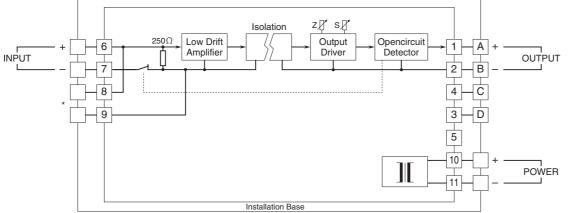
STANDARDS & APPROVALS

EU conformity: EMC Directive EMI EN 61000-6-4 EMS EN 61000-6-2 RoHS Directive

EXTERNAL DIMENSIONS unit: mm [inch]



SCHEMATIC CIRCUITRY & CONNECTION DIAGRAM



*Use the terminals 6 - 7 for input. The terminals 8 - 9 can be used but the opencircuit detection is canceled.



Specifications are subject to change without notice.