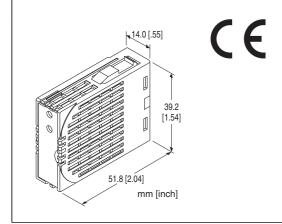
Super-mini Signal Conditioners M80 Series

OUTPUT ISOLATOR

Functions & Features

- Converts DC input into isolated standardized process signal
- Isolates between analog output channels of a PLC
- Achieves space-saving and easy maintenance with Multi-

channel Installation Base



MODEL: M80YS-6[1]-R

ORDERING INFORMATION

• Code number: M80YS-6[1]-R Specify a code from below for [1]. (e.g. M80YS-66-R)

INPUT

Voltage **6**: 1 – 5 V DC (Input resistance 1 M Ω min.)

[1] OUTPUT

Current A: 4 - 20 mA DC (Load resistance 600 Ω max.) D: 0 - 20 mA DC (Load resistance 600 Ω max.) Voltage 4: 0 - 10 V DC (Load resistance 5000 Ω min.) 5: 0 - 5 V DC (Load resistance 2500 Ω min.) 6: 1 - 5 V DC (Load resistance 2500 Ω min.) 4W: -10 - +10 V DC (Load resistance 5000 Ω min.)

POWER INPUT

DC Power R: 24 V DC (Operational voltage range 24 V ±10 %, ripple 10 %p-p max.)

RELATED PRODUCTS

• Installation Base (model: M80BSx) This unit must be mounted on a dedicated base.

GENERAL SPECIFICATIONS

Construction: Plug-in Housing material: Flame-resistant resin (gray) Power supply: Via the Installation Base terminals (model: M80BSx) Isolation: Input to output to power Zero adjustment: -5 to +5 % (front) Span adjustment: 95 to 105 % (front)

INPUT SPECIFICATIONS

DC Voltage

Input resistance: 1 M Ω min. (10 k Ω min. in power failure)

INSTALLATION

Current consumption: Approx. 50 mA Operating temperature: -5 to +55°C (23 to 131°F) Operating humidity: 5 to 95 %RH (non-condensing) Mounting: Multi-channnel Installation Base (model: M80BSx) Weight: 20 g (0.71 oz)

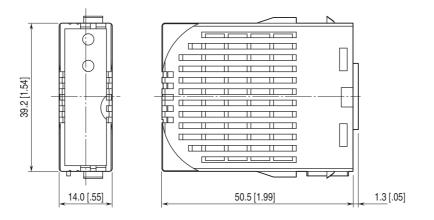
PERFORMANCE in percentage of span

Accuracy: $\pm 0.1 \%$ Temp. coefficient: $\pm 0.015 \%/^{\circ}C (\pm 0.008 \%/^{\circ}F)$ Response time: $\leq 15 \text{ msec.} (0 - 90 \%)$ Line voltage effect: $\pm 0.1 \%$ over voltage range Insulation resistance: $\geq 100 \text{ M}\Omega$ with 500 V DC Dielectric strength: 1000 V AC @1 minute (input to output to power to ground)

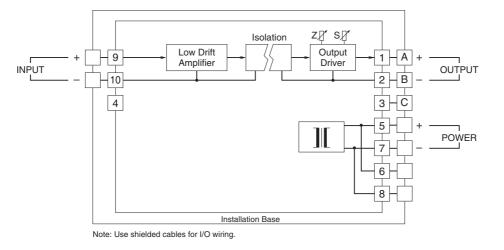
STANDARDS & APPROVALS

EU conformity: EMC Directive EMI EN 61000-6-4 EMS EN 61000-6-2 RoHS Directive

EXTERNAL DIMENSIONS unit: mm [inch]



SCHEMATIC CIRCUITRY & CONNECTION DIAGRAM



Specifications are subject to change without notice.